



### Delivery Program 2017-2022 Operational Plan 2021-2022



### Content

- 3 INTRODUCTION
- 26 CARING FOR OUR COMMUNITY
- 44 STRENGTHENING OUR ECONOMY
- DEVELOPING OUR BUILT ENVIRONMENT
- 84 ENHANCING OUR NATURAL ENVIRONMENT
- 95 GOVERNANCE & CIVIC LEADERSHIP
- 114 REVENUE POLICY

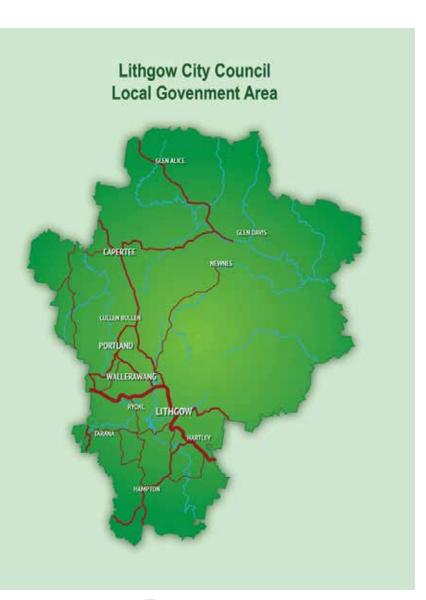


The 2021/22 Fees and Charges form part of the 2021/22 Operational Plan and are available on Council's website www.council.lithgow.com/ipr





# Our region at a glance



The Lithgow local government area is located on the western ramparts of the Blue Mountains, 140 kilometres from Sydney. The Lithgow Local Government area totals 4,567 square kilometres from the Capertee and Wolgan Valleys in the north, Little Hartley in the east, Tarana in the south and Meadow Flat in the west.

The major urban centre of Lithgow nestles in a valley of that name, overlooked by the sandstone escarpments of the Blue Mountains.

In addition to the major urban centre of Lithgow, the Lithgow local government area has 12 villages/ hamlets with mining or farming backgrounds. These smaller centres have proven to be attractive rural residential areas, along with the broader rural areas.

The Lithgow LGA lies almost wholly within the Wiradjuri Aboriginal nation, with the Gundungurra nation situated to the south and the Darug nation to the east.

Lithgow was previously perceived to be an inland mining and industrial centre, however, recent developments have seen Lithgow recognised as an important tourism destination, heritage centre and a desirable residential area as well.

The Lithgow local government area includes World Heritage listed National Parks and State Forests, making Lithgow an important leisure destination for Sydney residents.

Lithgow has abundant opportunities for outdoor activities such as bush walking and adventure tourism, camping, orienteering, hang gliding, cycling, horse riding, off road 4wd, fishing, sailing and water skiing.



9% 79% 22% RESIDENTS BORN **COUPLES WITH RESIDENTS BORN CHILDREN** IN AUSTRALIA Who are 4,567km<sup>2</sup> we? **AREA ABORIGINAL & TORRES STRAIT** 30% **ISLANDER RESIDENTS** LONE PERSON 1,306 \$1.60 LOCAL **BUSINESSES BILLION** Gross Regional Profit - 2019 21,605 8,846 11% **POPULATION EMPLOYED RESIDENTS MEDIAN AGE** 

6

Source: http://council.lithgow.com/community-profile/

#### RECOGNISING ABORIGINAL CUSTODIANS

Lithgow City Council recognises that the Indigenous people and communities have a special connection with the land in ways that are often not fully appreciated nor fully understood by the wider community. Lithgow City Council will use consultative and participatory processes that are appropriate and relevant to Indigenous people in order that the views of Indigenous people are heard in relation to matters that may have an impact on their culture and heritage.

Lithgow City Council recognises the contribution that Indigenous people may make and of the damage that may be caused to Indigenous culture and heritage from planning decisions and resultant actions. The objectives of Policy 4.8 - Consultation with Indigenous People are listed below:

- Establish a policy for Council's consultation process in relation to matters that affect the Indigenous communities and groups, Indigenous heritage values and places of Indigenous significance.
- Have documented policies and procedures for managing strategic planning and development assessment processes and other community engagement processes in relation to Indigenous cultural heritage values.
- Improve the protection and management of identified Indigenous sites and cultural values within Lithgow LGA so that the relationship between the Indigenous people and those values is maintained.
- Improve the recording of Indigenous cultural heritage values within Lithgow LGA.
- Engage Indigenous people in relation to Council planning processes that have an impact on Indigenous cultural heritage values.
- Ensure communication and coordination between the Indigenous community, Council and others involved in matters that affect the Indigenous community and Indigenous cultural values.
- Improve awareness within Council of the Indigenous community and their cultural heritage and to improve awareness within the Indigenous community of Council processes and the planning process in general.
- · High standards of Indigenous cultural heritage assessment are established within Council.

2016 ABORIGINAL & TORRES STRAIGHT ISLANDER POPULATION

1,209

living in 59 dwellings

9.1%
HAVE A TERTIARY
QUALIFICATION



### LITHGOW DECLARED REFUGEE WELCOME ZONE

On 23 October 2017, Council resolved to declare the Lithgow LGA a Refugee Welcome Zone. The Refugee Welcome Zone Declaration is a commitment to:

- Welcoming refugees into our community,
- · Upholding the Human Rights of refugees,
- Demonstrating Compassion for refugees and
- Enhancing cultural and religious Diversity in our community.

As per Council's Community Strategic Plan (CSP) CC1 – "We feel connected and supported", Council supports refugees and new arrivals in the following ways:

- Council hosts multiple citizenship ceremonies throughout the year, including on Australia Day.
- Council organises events and festivals to celebrate Harmony Day, Refugee Week and Social Inclusion each year.

1,971

PEOPLE LIVING
IN LITHGOW CITY
WERE BORN
OVERSEAS

7% arrived in Australia 5 years prior to 2016

3.4%

SPEAK A LANGUAGE

OTHER THAN

ENGLISH AT HOME

# The Framework

THE COMBINED 2017-2022 DELIVERY PROGRAM & 2021/22 OPERATIONAL PLAN IS A DOCUMENT THAT IS REQUIRED BY THE LOCAL GOVERNMENT ACT 1993 TO IDENTIFY "THE COUNCIL'S ACTIVITIES FOR AT LEAST THE CURRENT COUNCIL'S FOUR-YEAR TERM OF OFFICE; AND THE COUNCIL'S REVENUE POLICY FOR THE NEXT YEAR".

The 4-year Delivery Program identifies the principle strategies to be undertaken by Council to achieve the outcomes established in the Community Strategic Plan 2030 across the 5 key themes of:

- Caring for our community
- Strengthening our economy
- · Developing our built environment
- Enhancing our natural environment
- Responsible governance and civic leadership

The annual Operational Plan provides the details of the plan; the individual actions and programs that will be undertaken each year to achieve the commitments made in the Delivery Program.

The 2021/22 Delivery Program and Operational Plan build upon the significant amount of on-the-ground improvements which Council has undertaken in 2020/21 and responds to the needs of the community identified in the Community Strategic Plan 2030.

The implementation of this plan will ensure that the Lithgow local government area is a desirable place to live, work and invest for current and future generations

C o m m u n i t y
Strategic Plan

A vision for future growth, development

 and the long-term sustainability of the LGA

Reflects the priorities aspirations and

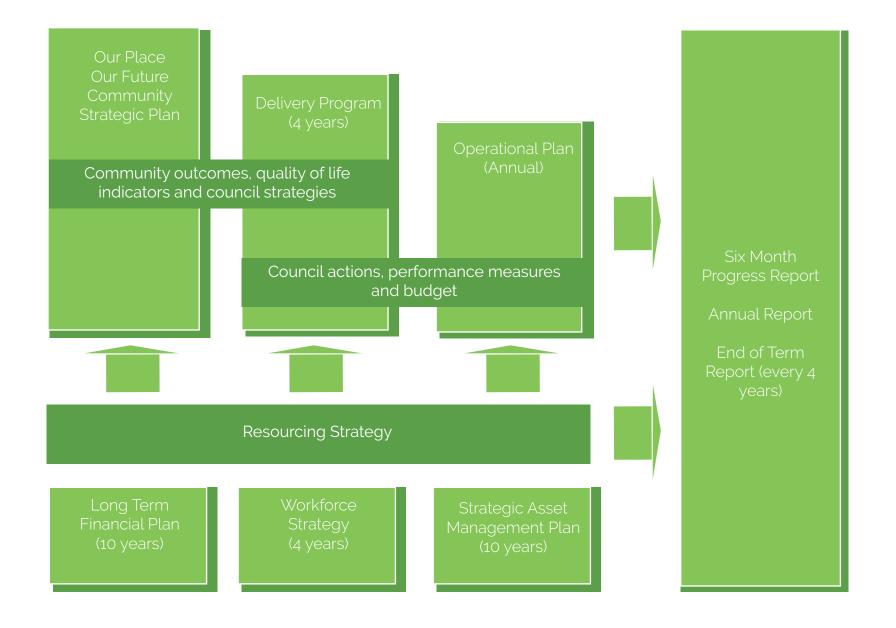
- changing needs of our community.
- 2 Lithgow 2040 Local Strategic Planning Statement

plan to set out land use directions and priorities for the future of lithgow area.

#### 2017-2021 DISABILITY INCLUSION ACTION PLAN REPORT

The NSW Government passed the NSW Disability Inclusion Act 2014 (DIA), requires all local government organisations to develop a Disability Inclusion Action Plan (DIAP). The Disability Inclusion Action Plan ensures Council is better placed to remove barriers and enable people with disability to participate equally in their communities. The DIAP is implemented through the annual Operational Plan.

http://council.lithgow.com/ipr



## Our vision

"A Centre of Regional Excellence that:
Encourages community growth and
development
Contributes to the efficient and
effective management of the
environment, community and
economy for
present and future generations."



CARING FOR OUR COMMUNITY

We retain, respect and strengthen both our overall sense of community and the unique linked communities of groups, rural areas, villages and towns that make up the Lithgow Local Government Area.



DEVELOPING OUR
BUILT ENVIRONMENT

Providing a choice of effective public and private transport options, suitable entertainment and recreational facilities and lifestyle choices while enhancing the existing rural areas, villages and towns that make up the Lithgow Local Government Area.



ENHANCING OUR NATURAL ENVIRONMENT

Balancing, protecting and enhancing our diverse environmental elements, both natural and built, for the enjoyment and support of both current and future generations.



STRENGTHENING OUR ECONOMY

Providing for sustainable and planned growth through the diversification of the economic base, the development of diverse job opportunities and the provision of a broad range of formal and non-formal educational services.



RESPONSIBLE GOVERNANCE & CIVIC LEADERSHP

Developing community confidence in the organisation by the way it is directed, controlled and managed.

# Our objectives

# "our place... our future"



CARING FOR OUR COMMUNITY

CC1 We feel connected and supported.

CC2 There are services and facilities that meet our needs

CC3 We feel safe



DEVELOPING OUR
BUILT ENVIRONMENT

BE1 Our built environment blends with the natural and cultural environment.



ENHANCING OUR NATURAL ENVIRONMENT

NE1 We use our resources wisely

NE2 We understand the environment



STRENGTHENING OUR ECONOMY

SE1 We attract new business and investment

SE2 We encourage economic growth and diversity.



RESPONSIBLE
GOVERNANCE & CIVIC
LEADERSHP

GL1 Our council works with the community

GL2 Moving towards a sustainable council

GL3 We are all valued citizens

# About our council

Councils leadership team comprises the General Manager assisted by four Directors and the Chief Financial & Information Officer. Details of Council's current organisational structure listed in the table below.

#### GENERAL MANAGER Craig Butler

### DIRECTOR WATER & WASTEWATER Daniel Buckens

DIRECTOR
INFRASTRUCTURE SERVICES
Jonathon Edgecombe

DIRECTOR
ECONOMIC DEVELOPMENT
& ENVIRONMENT
Andrew Muir

CHIEF FINANCIAL & INFORMATION OFFICER Ross Gurney

DIRECTOR
PEOPLE & SERVICES
Michael McGrath

- Water & Wastewater works & projects
- Water Treatment Plants
- Sewer Treatment Plants
- Reticulation
- Trade Waste

- Roads
- Footpaths
- Plant
- Cemeteries
- Recreation & open space management
- Parks & gardens
- Lithgow Golf Course
- Sporting fields
- Asset Management
- JM Robson Aquatic Centre

- Economic Development
- Tourism
- Event management
- Strategic land use planning
- Urban planning
- Development assessment
- Landcare
- Waste & recycling
- Environmental health
- Ranger services
- Animal control
- Lithgow Animal Shelter
- Compliance

- Financial services
- Customer service
- Records management
- Information technology
- Governance
- Asset management

- Human resources
- Organisational development
- Work Health & Safety
- Risk management
- Corporate strategy
- Business improvement
- Communications
- Community development
- Cultural Development
- Library services

The Lithgow local government area is represented by seven councilors elected in September 2016 for a four-year term of office and two councilors elected following a by-election on 8 April 2017.

Our Councilors as of 4pm on Wednesday 12 April 2017 are:

- Councilor Ray Thompson, Mayor
- Councilor Wayne McAndrew, Deputy Mayor
- Councilor Steve Ring Councilor Stephen Lesslie
- Councilor Cassandra Coleman
- Councilor Joe Smith
- Councilor Maree Statham
- Councilor Darryl Goodwin
- · Councilor Deanna Goodsell

Elections are held every two years by the Councilors in September for the position of Mayor and yearly for the position of Deputy Mayor.

Due to the COVID-19 pandemic the Councilors term of office was extended for an additional year.

The local government elections will be held on 4 September 2021.



Councilor Ray Thompson Mayor



Councilor Cassandra Coleman



Councilor Darryl Goodwir



Councilor Steve Ring



Councilor Maree Statham



Councilor Joe Smith



Councilor Wayne McAndrew
Deputy Mayor



Councilor Deanna Goodsell



Councilor Stephen Lesslie

# Engaging our community

	COUNCIL'S ROLE			
Leader	Providing direction through planning policy			
Provider	Providing services and infrastructure			
Regulator	Of development, community health and safety and the environment.			
Partner	With the community, government and private organisations			
Facilitator	To bring together local, state and federal governments, private and community objectives to achieve the best outcomes			
Advocator	On behalf of the local community			
Purchaser	Or buyer of services or products			
Broker	Sourcing public or private funds to provide services or infrastructure			

Council's community engagement framework is based on the fundamental principles for engagement of social inquiry and justice.

- Inclusiveness and diversity
- Openness, respect & accountability
- Leadership
- Purpose
- Information sharing
- Feedback and evaluation
- Resourcing and timing

Council's engagement strategy is based on the five pillars of community engagement which can be defined as follows:



Inform	Consult	Involve	Collaborate	Empower
Giving information to our community	Seeking feedback from our community	Working directly with our community	Creating partnerships with our community to produce recommendations and solutions	Putting final decision making in the hands of our community.

#### **COUNCIL MEETINGS**

Council meetings are conducted on the fourth Monday of each month as per resolution 20-285 (23/11/20). Council commenced live streaming meetings making them more accessible to the public. All meetings are available for viewing on Council's website.

In response to public health restrictions, Council has adapted to ensure that it continues to conduct its meetings in an open and democratic manner. This includes, when required, video conferencing to comply with social distancing requirements.

#### PARTICIPATION IN DECISIONS

Residents have the opportunity to address the Council at each council meeting as part of the Public Forum. This may include any matter listed for discussion at the meeting, or any other matter with appropriate notice.

Members of the public wishing to address Council may do so by registering on the website www.council.lithgow.com/addressing-council, by 12 noon, on the day of the meeting.

#### **SECTION 355 COMMITTEES**

Council has a number of committees made up of councilors, Council Officers and members of the community who act in an official capacity on behalf of Council within the confines of the charter of the committee. Advisory committees provide advice to Council on specific subjects such as environmental or youth issues. In addition to this Council appoints or convenes temporary working parties or task forces that assist in the development of short-term projects, providing professional advice and community input.

Decisions of Council are implemented by Council's staff under the leadership and direction of the General Manager.




# How we communicate & engage

council meetings

Focus groups

workshops

drop-in sessions arop-msession Information booth (display/ booth (bition) exhibition)









#### **OUR COMMUNITY AT A GLANCE**

Estimated Residential Population 2019

10% of our dwellings are medium or high density housing.



average household

22% of households are couples with children 11% are single parent households

of our population is Aboriginal & **Torres Strait** 

Islander

United States of America

Philippines

New Zealand

1,971 people living in the LGA were born overseas and 7% arrived within 5 years

Birthplace - 2016

■ Regional NSW ■ Lithgow LGA



Australian Citizens

Speak a language other than english at home

of residents are aged 60 years or older



Median weekly household

Median weekly mortgage replacement

SEIFA Index of

disadvangage

Median weekly

Households with a mortgage

Households renting

Homeless persons estimated

Unemployment rate 2020 September quarter



Moved to Lithgow from within Australia

of our population was

born overseas

0.0% 0.5% 1.0% 1.5% 2.0% 2.5% 3.0% 3.5% 4.0% % of population

> Moved to Lithgow from overseas

https://profile.id.com.au/lithgow - Lithgow City Council community profile 2016

### WE FEEL CONNECTED AND SUPPORTED

DELIVERY PLAN (2017-2022)	OPERATIONAL PLAN (2021-2022)			
ACTION	Action	Deliverable	Target	Responsible Department
CC1.1 – Local indigenous and CALD communities supported.	CC1.1.1 Assistance provided to support the activities of local Aboriginal and Cultural and Linguistically Diverse organisations.	Assistance provided to Mingaan Wiradjuri Aboriginal Corporation and other local Aboriginal and Torres Strait Islander groups as required.  Consultation undertaken with ATSI community to develop consultation and engagement protocols.  NAIDOC Day held each year with participation of Council and other organisations.  Harmony Day held each year with participation of Council and other organisations.  Attend Multicultural Group gatherings and work with LINC and other multicultural groups as needed.	100% complete	Community and Culture
	CC1.1.2 Actively seek membership of ATSI community members on all Council committees.	Promoted via media and through liaising with community groups and individuals	Identified ATSI community members on a minimum of 2 council committees	
	CC1.1.3 Conduct and celebrate Naturalisation Ceremonies as required.	Naturalisation Ceremonies conducted.	100% complete	Executive

### WE FEEL CONNECTED AND SUPPORTED

DELIVERY PLAN (2017-2022)	OPERATIONAL PLAN (2021-2022)			
ACTION	Action	Deliverable	Target	Responsible Department
CC1.2 - We are responsive to the needs of an ageing population.	CC1.2.1 Celebrate the contribution to the community by our senior residents.	Seniors Week activities coordinated.  Grandparents Day activities coordinated	100% complete	Community Development
	CC1.2.2 Conduct the Mayors Appeal to provide residents of Local Aged Care Facilities with Christmas Gifts.	Gifts sourced and distributed to residents of local Aged Care Facilities.	100% complete	
	CC1.2.3 Attend and support the work of The Lithgow Dementia Alliance	Support and collaborate with Lithgow Dementia Alliance as needed.	100% complete	
CC1.3 We are a Family Friendly Community.	CC1.3.1 Develop a Community Wellbeing Strategy	Draft Community Wellbeing Strategy finalised and adopted by Council.	100% complete	
	CC1.3.2 Regular attendance by the Community Development Officer at meetings of the Lithgow Cares Partnership and participation in community events	Community Development Officer to attend meetings of the Lithgow Cares Partnership and assist with project support as needed.	100% of meetings attended	
CC1.4 Assistance Provided to community groups and organisations.	CC1.4.1 Promote and administer the Financial Assistance Program to community organisations.	Program advertised and submissions received in April and October.	100% processed	

### CC1 – WE FEEL CONNECTED AND SUPPORTED

DELIVERY PLAN (2017-2022)	OPERATIONAL PLAN (2021-2022)			
ACTION	Action	Deliverable	Target	Responsible Department
CC1.5 Celebrate and grow volunteering	CC1.5.1 Celebrate the contribution that volunteers make to our community.	National Volunteers Week held each year with participation of Council and other organisations to recognise volunteers in Lithgow.	100% complete	Community Development
	CC1.5.2 Support volunteering in the community.	Promotion of volunteering and volunteering opportunities undertaken through:  Noticeboards.  Youth Council  Youth Networks  Media Social Media Website	100% complete	
CC 1.7 We support and promote gender equality and the empowerment of women and girls.	CC.1.7.1 Support the Women's Advisory Committee (WAC).	Consult with WAC on issues relating to the women of the LGA.  Ongoing support provided to address identified issues.	Minimum of 6 meetings held annually	
	CC 1.7.2 Celebrate International Women's Day each year.	International Women's Day celebrated and promoted in the community.	IWD event held	

CC2 – THERE ARE SERVICES AND FACILITIES THAT SUIT OUR NEEDS					
DELIVERY PLAN (2017-2022)		OPERATIONAL PLAN (2021-2	2022)		
ACTION	Action	Deliverable	Target	Responsible Department	
CC2.1 Increased awareness of local	services and facilities.				
CC2.2 We provide a range of health services which meet the needs of the community.	CC2.2.1 Participate in the Community Services Interagency.	Attend Community Services Interagency meetings and participate in events.	100% of meetings attended.	Community Development	
	CC2.2.2 Facilitate the Mayors Mental Health Taskforce	Meetings held bi-monthly.	100% complete		

### COMMUNITY DEVELOPMENT PROGRAM - PROJECTS 2021-2022

Project Project	Project Costs \$	Funded from Net Revenue \$
Financial Assistance Program		( a )
Financial Assistance	54,605	(54,605)
Portland Pool Financial Assistance	40,000	(40,000)
Arts OutWest Financial Assistance	14,000	(14,000)

### **OUR LIBRARIES AT A GLANCE**

## 3 Libraries

Lithgow | Portland | Wallerawang

^ 3,499 2,377 eBooks borrowed compared to June -December 2020 **5,520**Borrowed 2019/20

30% of the community are

members of the

Library

299

2,438
NEW
RESOURCES ADDED
TO THE COLLECTION
2019/20

2,080 COMMUNITY DONATIONS 2019/20

new members June - December 2020

6,505 MEMBERS 30 DEC 2020

56,406 VISITORS TO THE LIBRARIES IN 2019/20 60 HOME LIBRARY SERVICE MEMBERS 30 DEC 2020 1,101
PHOTOGRAPHS
DIGITISED
IN 2020

53,406

LOANS
LITHGOW LIBRARY
2019/20

8,545
LOANS
PORTLAND LIBRARY
2019/20

4,486

LOANS
WALLERAWANG
LIBRARY
2019/20

### C2 – THERE ARE SERVICES AND FACILITIES THAT SUIT OUR NEEDS

DELIVERY PLAN (2017-2022)	OPERATIONAL PLAN (2021-2022)					
ACTION	Action	Deliverable	Target	Responsible Department		
CC2.3 We provide learning opportunities, which meet the needs of the community.	CC2.3.1 Provide relevant and engaging Library services and resources that meet	Number of active members as percentage of population	50% of population	Library		
community need.	community need.	<ul> <li>Number of library loans</li> <li>Number of visitors to the Library</li> <li>Number of bookings of the Library computers and WIFI.</li> <li>Number of e-resource loans.</li> </ul>	5% increase per annum			
		Share library resources with other communities.  • The number of Reciprocal Borrowers  • Inter library loans processed.	% of active membership 100% processed			

### C2 – THERE ARE SERVICES AND FACILITIES THAT SUIT OUR NEEDS

DELIVERY PLAN (2017-2022)	OPERATIONAL PLAN (2021-2022)				
ACTION	Action	Deliverable	Target	Responsible Department	
CC2.3 We provide learning opportunities, which meet the needs of the community.	CC2.3.1 Provide relevant and engaging Library services and resources that meet community need.	Community programs developed to promote the facilities and services offered by the library.  • Conduct exhibitions and displays annually  • Community events and programs held regularly  • Children's early literacy sessions held twice weekly during school term  • School holiday activity program held  Community and education information service provided through events, displays, and noticeboards and pamphlet holders.	10 per annum  Number of events and programs held 20 per term  2 days per week.  100% complete	Library	
	<ul> <li>CC2.3.2 Lynda.com home training tutorial service:</li> <li>Maintained and available on website.</li> <li>Promoted to high schools and local community.</li> </ul>	Number of library members registered and using service each month.	100% complete		

### C2 – THERE ARE SERVICES AND FACILITIES THAT SUIT OUR NEEDS

DELIVERY PLAN (2017-2022)	OPERATIONAL PLAN (2021-2022)				
ACTION	Action	Deliverable	Target	Responsible Department	
CC2.3 We provide learning opportunities, which meet the needs of the community.	CC2.3.3 Enhance the physical space of the Library to meet changing need.	Replace furnishings, fittings, shelving and new technology at all branch Libraries as required and within budget	100% complete	Library	
	CC2.3.4 Develop the Local History Collection	<ul> <li>Donated items catalogued and stored</li> <li>Digitised photographs incorporated into the Library collections.</li> <li>Number of enquiries</li> </ul>	100% processed 100% processed 2% increase		
	CC2.3.5 Provide outreach service to housebound residents within the LGA.	Home Library Service provided to residents in Wallerawang, Portland and Lithgow.	Total number of participants		

#### LIBRARY PROGRAM - PROJECTS 2021-2022

Project	Project Costs \$	Funded Building Reserve \$	Funded from Special Rate Variation	Funded From Net Revenue \$
New books and reading resources	60,000			60,000
Lithgow Library				
Re-build Lithgow Library Parapet and Awning	426,800	(242,941)	(183,859)	
Upgrade public PC's at Libraries				
Replacement of all public PCs with new hardware and updated MS Office software	40,000			(40,000)



### CC1 – WE FEEL CONNECTED AND SUPPORTED

DELIVERY PLAN (2017-2022)	Ol	PERATIONAL PLAN (2021-2022)		
ACTION	Action	Deliverable	Target	Responsible Department
CC1.6 Improved quality of life for our youth	CC1.6.1 Meetings of the Youth Council conducted in accordance with the Committee Terms of Reference.	Meetings held	8 meetings per annum	Community & Culture
	CC1.6.2 Support Youth Council to deliver youth activities.	Design and deliver the "Lithgow Create " creative industries workshop series  Conduct Youth Week Events	1 program delivered 1 event per annum	
	CC1.6.3 Support the Local Drug Action Team (LDAT) to deliver youth initiatives in line with the Planet Youth project.	<ul> <li>Meetings held.</li> <li>Collaborate with LDAT to develop programs that support Planet Youth in the region.</li> <li>Support the work of Planet Youth Project officer to design and implement youth activities.</li> </ul>	8 meetings per annum 1 program developed or supported.	
	CC1.6.4 Implement priority actions from the Youth Strategy	Priority actions from the Youth Strategy implemented within available resources.	3 priority actions implemented	



### CC3 – WE FEEL SAFE

DELIVERY PLAN (2017-2022)	OPERATIONAL PLAN (2021-2022)			
ACTION	Action	Deliverable	Target	Responsible Department
CC3.1 Community safety and compliance is monitored.	CC3.1.1 Responsible care of animal welfare and maintenance of the Lithgow Animal Shelter.	<ul> <li>Total number of animals impounded</li> <li>Total number of animals rescued or sold.</li> <li>Total number of animals returned to owners.</li> <li>Total number of animals destroyed.</li> <li>Total number of animals retained at the end of the reporting period.</li> <li>Responsible Companion animal's ownership education activities undertaken.</li> </ul>	75% of total impounded animals returned/rehomed	Ranger Services



## CC3 – WE FEEL SAFE

DELIVERY PLAN (2017-2022)	OPERATIONAL PLAN (2021-2022)				
ACTION	Action	Deliverable	Target	Responsible Department	
CC3.2 Crime prevention and safety strategies are actively promoted	CC3.2.1 CCTV System managed to ensure monitoring of the CBD.	Requests from Police for CCTV Footage processed.	100% processed	Information Technology	
		CCTV System services maintained.	100% maintained		
	CC3.2.2 Impound abandoned articles from public places in accordance with the Impounding Act.	Number of abandoned cars and/or articles impounded.	100% processed	Environment	
	CC3.2.3 Crime Prevention actions identified and implemented.	Conduct meetings of the Crime Prevention Committee in accordance with the Terms of Reference.	100% of meetings attended	Community and Culture	
	CC3.2.4 Continue participation on Lithgow Cares and support initiatives that target domestic violence.	<ul> <li>Assistance provided to conduct:</li> <li>White Ribbon Day</li> <li>Trivia Night</li> <li>Domestic violence awareness programs.</li> </ul>	100% complete	Community & Culture	
CC3.2 Crime prevention and safety strategies are actively promoted .	CC3.2.5 Participate in emergency services committees including the Bush Fire Management Committee and Local Emergency Management Committee in accordance with their Terms of Reference.	Director Infrastructure Services to attend meetings of:  • The Local Emergency Management Committee  • Bush Fire Management Committee  Advocating for issues of local importance as opportunities are presented.	100% of meetings attended	Infrastructure Services	

CC3 - V	WE FEE	L SAFE

DELIVERY PLAN (2017-2022)	OPERATIONAL PLAN (2021-2022)				
ACTION	Action	Deliverable	Target	Responsible Department	
	CC3.2.6 Ensure available parking for residents and visitors.	On-street parking enforcement in the Central Business District of Lithgow conducted.	200 parking patrols per annum	Environment	
		On-street parking enforcement in school zones conducted.	24 parking patrols per annum		
	CC3.2.7 Enforce legislative requirements.	Traffic Authority Local Committee meetings conducted in accordance with the terms of reference.	As required	Infrastructure Services	

	И - PROJECTS 2021-202	
I PIME DREV		
	VI - F IXCOLCO I O ZUZ I-ZUZ	

Project	Project Costs \$	Funded from Developer Contributions \$	Funded from Building Reserve \$
CCTV Security Cameras			
To improve and maintain the CCTV network within the Lithgow CBD and Council facilities.	20,000	(16,000)	(4,000)



### **OUR ECONOMY AT A GLANCE**

21, 605 Estimated Residential Population 2019

50.7%

49.3%

\$1.66 BILLION (NEIR 2020)

Top 3 industries by sales

CONSTRUCTION \$

ELETRICITY, GAS, WATER & WASTE SERVICES

\$150M

OF RESIDENT WORKERS

WERE EMPLOYED LOCALLY

PUBLIC ADMINISTRATION & SAFETY

\$123M

33.4%
of local workers or
2,222
people make up
the top 3 fields in
our workjforce

HEALTH CARE & SOCIAL ASSISTANCE

11.4%

761 PEOPLE

MINING

11.0%

734 PEOPLE

PUBLIC ADMINISTRATION & SAFETY

10.9%

726 PEOPLE

8,349 Local jobs (NEIR 2020) 8,902
Employed residents
(NEIR 2020)

5.5%

Unemployment rate 2020 September quarter 19.8%

Of resident workers travel outside of the area to work

# ESTIMATE IMPACTS COVID 19

SEPTEMBER QUATER 2020 COMPARED TO SEPTEMBER QUARTER 2019

-5.7% GRP change

change Local Job

(New South Wales: -3.9%) -3.3% Local Job Change

(-4.9% without the JobKeeper scheme)

2.5%
Employed resident change

(-0.7% without the JobKeeper scheme)

59.2%

Of resident workers have a qualifications (certificate level or higher)

23.1%

Of resident workers have a tertiary qualification

53.5%

46.4%

local workers

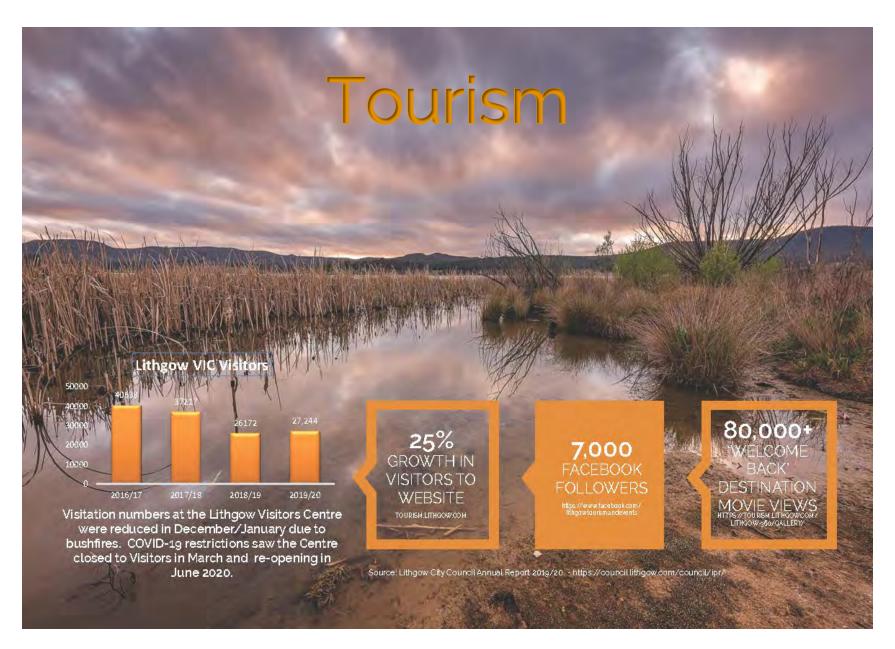
https://economy.id.com.au/lithgow/

## SE1 – WE ATTRACT NEW BUSINESS AND INVESTMENT

DELIVERY PLAN (2017-2022)	OPERATIONAL PLAN (2021-2022)				
ACTION	Action	Deliverable	Target	Responsible Department	
SE1.1 Our area is an attractive place to invest and visit.	SE1.1.1 Take a lead role in business and investment attraction.	Update and keep current "Invest Lithgow" website	100% complete	Economic Development & Tourism	
		Attend economic and tourism forums to profile Lithgow and advocate for development and business opportunities within the LGA.	100% complete	Tourism	
		Respond to business/investment enquiries and coordinate with other departments as per Policy 4.6	100% complete		
SE2.4 Work with local business and industry to generate growth opportunities.	SE2.4.1 Support local business and workforce capacity building across	Work with large industry to ensure retention and employment in the LGA.	100% complete		
оррониниез.	all locations in the LGA.	Work with large industry to ensure retention and employment in the LGA	100% complete		
		Deliver localised business growth programs and workshops to enable business competency.	100% complete		
		Promote and execute the Main Street Façade Program promoted.	100% processed		
	SE2.4.2 Ensure sound communications across the community and with Council to assist with encouraging growth.	Meetings of the Economic Development Advisory Committee conducted as per the Terms of Reference	4 per annum		
	assist with encouraging growth.	Monthly Business and Tourism Matters E- Newsletter delivered to y inform on business support services and opportunities	12 per annum		

### ECONOMIC DEVELOPMENT PROGRAM INCOME AND EXPENDITURE 2021-2022

Project	Project Costs \$	Funded from Grants \$
Lithgow Evolving Economy Plan (LEEP)		
The Lithgow Evolving Economy Plan (LEEP) involves making the necessary preparations for the transition of the Lithgow Economy from one based on coal and electricity generation to other, yet to be determined, business and industry sectors. The first stage of the project will involve a partnership with the NSW State Government (Department of Regional NSW) involving the engagement of an expert consultancy with support from a reference group to formulate an action plan.	250,000	(250,000)




DELIVERY PLAN (2017-2022)		OPERATIONAL PLAN (2021-2022)				
ACTION	Action	Deliverable	Target	Responsible Department		
SE2.2 A strong tourism Industry that maximises benefits from visitors to the Lithgow LGA.	SE2.2.1 Manage the Visitor Information Centre using online tools to enable in-location visitor dispersal and spend.	Customer satisfaction measured by visitor comments on social media and survey	Annual visitor satisfaction rating 80%	Economic Development & Tourism		
	SE2.2.2 Deliver Halloween and LithGlow as Council's two signature events.	Events delivered and sponsorship secured.	100% complete			
	SE2.2.3 Provide professional support and advice to notable LGA festivals and events.	Support provided to local tourism events.	100% of enquiries assisted			
		Marketing and promotional support of local events via online platforms.	100% complete			
		Deliver temporary programs and events within the Cultural Precinct including Blast Furnace Park.	2 per annum	Community & Culture		
	SE2.2.4 Support Australia Day festivities in Lithgow local government area.	Australia Day events promoted to the community.	100% complete			
		Official Ceremony coordinated and promoted to official guests and the community.	100 % complete			

DELIVERY PLAN (2017-2022)	OPERATIONAL PLAN (2021-2022)				
ACTION	Action	Deliverable	Target	Responsible Department	
SE2.2 A strong tourism Industry that maximises benefits from visitors to the Lithgow LGA	SE2.2.5 Research, identify and secure larger-scale events that deliver profile, visitation and economic benefit.	Implementation of the Events Attraction Package.  • Events opportunities researched  • Events approached and secured.	100% complete	Economic Development & Tourism	
	SE2.2.6 Enhance and create strong partnerships with local tourism businesses.	Visit tourism businesses on a regular basis (Famils) to ensure visitor information and marketing communications are current and up to date.	25 per annum		
		Develop and implement joint Council and Industry tourism marketing campaigns.	1 per annum		

## TOURISM PROGRAM INCOME AND EXPENDITURE 2021-2022

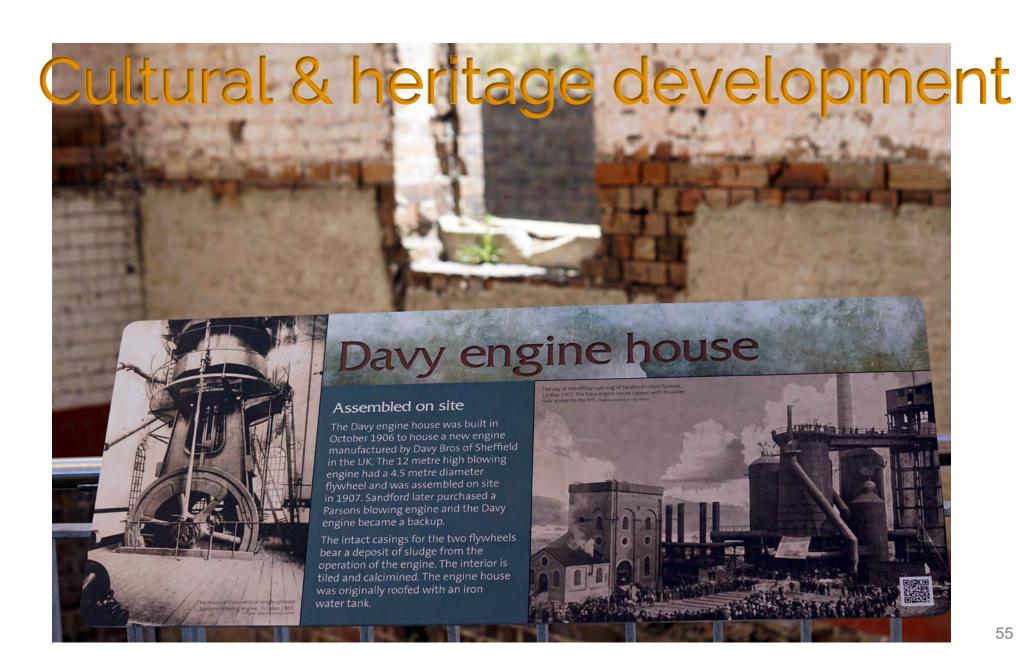
Project	Project Costs \$	Funded from Sponsorship Grants \$	Funded from Net Revenue \$
Events			
LithGlow			
Light, Laser & Heritage Festival	50,000	(20,000)	(30,000)
Halloween			
Australia's largest Halloween Street Festival/Carnival	174,000	(94,000)	(80,000)



DELIVERY PLAN (2017-2022)	OPE	OPERATIONAL PLAN (2021-2022)				
ACTION	Action	Deliverable	Target	Responsible Department		
SE2.3 The cultural diversity and rich heritage of the Lithgow LGA is celebrated.	SE2.3.1 Eskbank House Museum is open and operational 5 days per week.	<ul><li>Number of visitors to Eskbank House Museum.</li><li>Number of school visits</li></ul>	10% increase per annum 2 per annum	Community & Culture		
	SE2.3.2 Events and activities developed to promote Eskbank House Museum and its collections.	Exhibitions and public programs delivered.	4 per annum			
	SE2.3.3 Best practice collection care and engagement strategies implemented	<ul> <li>Collection Cared for, catalogued and interpretative materials developed.</li> <li>Storage display and exhibition furniture and equipment upgraded within budget allocation.</li> </ul>	100% complete			
	SE2.3.4 Undertake a program of capital improvements to Eskbank House Museum based on the 10-year program as identified through the Conservation Management Plan.	Capital improvements undertaken within budget.	100% complete			
	SE2.3.5 Develop marketing/communications for Eskbank House Museum.	Develop promotional material and communication content as required.	100% complete			

## ESKBANK HOUSE MUSEUM PROGRAM INCOME AND EXPENDITURE 2021-2022

Project	Project Costs \$	Funded from Grants \$	Funded from Net Revenue \$
Eskbank House Museum Conservation Management Plan implementation			
Eskbank House Museum is State Heritage Listed. This project will enable Council to meet the recommendations outlined in the Conservation Management Plan. The project also enables Council to benefit from Museums & Galleries NSW funding following the completion of a recent buildings assessment report.	165,000	(90,000)	(75,000)



DELIVERY PLAN (2017-2022)		OPERATIONAL PLAN (2021-2022)		
ACTION	Action	Deliverable	Target	Responsible Department
SE2.1 Promote, develop and utilise the creative talents of the Lithgow LGA.	SE2.1.1 Participate in local and regional cultural networking groups.	<ul> <li>Lithgow Museums Network</li> <li>Arts OutWest</li> <li>Blue Mountains Association of Cultural heritage Organisations</li> <li>Other networking groups as required.</li> </ul>	100% complete	Community & Culture
SE2.1.2 Support lo	SE2.1.2 Support local creatives.	<ul> <li>Promote the local creative and deliver development opportunities.</li> <li>Promote, update and improve the Lithgow Creative's website</li> </ul>	100% complete	
SE2.3 The cultural diversity and rich heritage of the Lithgow LGA is celebrated.	SE2.3.6 Provide support for cultural organisation in the development and promotion of cultural activities.	Local cultural heritage organisations and initiatives promoted, access to advice provided and development opportunities delivered.	100% complete	Community & Culture
	SE2.3.7 Implement works at Blast Furnace Park and nearby precinct in relation to safety and interpretive signage.	Structural re-inspection of the Blast Furnace Ruins undertaken.	100% complete	
	SE2.3.8 Install new heritage and interpretive signage across the Local Government Area.	Heritage and interpretive signage installed as required.	100% complete	

DELIVERY PLAN (2017-2022)	OPERATIONAL PLAN (2021-2022)				
ACTION	Action	Deliverable	Target	Responsible Department	
SE2.3 The cultural diversity and rich heritage of the Lithgow LGA is celebrated.	SE2.3.9 Provide heritage advice to residents on development matters	Provide heritage advice to residents on development matters	5 per month	Development	
Celebrated.	SE2.3.10 Develop and implement a local heritage grants program.	Program implemented.	100% complete	Strategic Land Use Planning	

### CULTURAL HERITAGE PROGRAM INCOME AND EXPENDITURE 2021-2022

Project	Project Costs \$	Funded from Grants \$
Local Heritage Grant Program		
Local grant funding administered by Council to be available for landowners of locally listed heritage items or places on a \$ for \$ grant up to \$2000.00 per project for urgent repair and maintenance work.		
Note: this program is subject to grant funding.	10,000	(10,000)





DELIVERY PLAN (2017-2022)	OPERATIONAL PLAN (2021-2022)				
ACTION	Action Deliverable		Target	Responsible Department	
BE1.4 Match infrastructure with development.	BE1.4.1 Maintain and upgrade community buildings and structures to meet the needs of the community and ensure commercial viability.	Maintain existing bus shelters to a serviceable standard.	Serviceable condition maintained	Transport	
In	<ul> <li>Improve Council Depots and processes:</li> <li>Reconstruction of the Lithgow Depot Store.</li> <li>GPS Fleet Monitoring System</li> <li>Automatic rear gate installation.</li> </ul>	100% complete			
	BE1.4.2 Upgrade and maintain urban and rural roads to an acceptable	Implement and maintain the Annual Roads Asset Management Plan (see table below).	100% complete		
	standard in accordance with their level of traffic use.  Ir a e		100% complete		
	BE1.4.3 Continue to seek funding to upgrade and maintain state and regional roads within the LGA.	Implement the Annual Roads to Recovery Program, renewing priority assets within the Lithgow LGA.	100% complete		
		Implement the Fixing Local roads Program, renewing priority assets within the Lithgow LGA.	100% complete		

#### **Definitions**

Traffic counts, current condition, usage profile and available funding determine Priorities.

Maintenance works are routine activities undertaken to sustain an asset in a functional state and to ensure an asset reaches the end of its useable life. Maintenance stops an asset from deteriorating quicker than it should, but it doesn't return the asset to 'as-new' condition. Maintenance aims to repair localised defects on an ad-hoc basis and does not have an effect on overall asset depreciation. Maintenance works contribute to the whole-of-life costs of an asset.

Renewal works aim to extend the useable life of an asset beyond that which is expected. Renewal works are defined as the works required to replace existing assets or facilities with assets or facilities of equivalent capacity or performance capability. Renewal works are scheduled strategically to occur prior to large-scale failure (best practice intervention points) in order to postpone capital reconstruction. This work can return an asset to 'as-new' condition based on visual inspection but will not have the 'as-new' pavement/subgrade characteristics. This work will reduce capital expenditure over time due to extended asset lifespans, which will in turn reduce asset depreciation rates.

Renewal works contribute to the whole-of-life costs of an asset.

ROADS & INFRASTRUCTURE PROGRAM INCOME AND EXPENDITURE 2021-2022						
Project	Project Costs \$	Funded from Grants \$	Funded from Developer Contributions \$	Funded from Special Rate Variation \$	Funded from Net Revenue/ Reserve \$	
Footpath Construction Program						
Focuses on the installation of new footpath assets in the Lithgow LGA						
Lithgow LGA Footpath Renewals						
Priority locations identified for footpath renewal throughout the urban areas of Lithgow through customer request and engineer inspection. Where applicable, the underlying or overlying cause of damage will be removed in conjunction with the asset renewal.	75,000				(75,000)	

Project	Project Costs \$	Funded from Grants \$	Funded from Developer Contributions \$	Funded from Special Rate Variation \$	Funded from Net Revenue/ Reserve \$
Timber Bridge Improvements Repair and upgrade timber bridges in the Lithgow LGA as required					
rcepair and apgrade united bridges in the Eurigew Earlas required					
Timber Bridges					
Repair and maintenance through capital upgrade to timber bridges	50,000				(50,000
Rydal Footbridge					(25,000
Inspection of substructure and replacement of handrails	25,000				
Fixing Country Bridges Program					
Airlie Creek Bridge, Glen Davis Road, Capertee	1,720,122	(1,720,122)			
Coco Creek Bridge, Glen Davis Road, Glen Davis	1,950,472	(1,950,472)			
Crown Creek Bridge, Glen Davis Road, Glen Davis	1,373,180	(1,373,180)			
Special Rate Variation – General Asset Transport Maintenance	104,652			(104,652)	

ROADS & INFRASTRUCTURE PROGRAM INCOME AND EXPENDITURE 2021-2022					
Project	Project Costs \$	Funded from Grants \$	Funded from Developer Contributions \$	Funded from Special Rate Variation \$	Funded from Net Revenue/ Reserve \$
Special Rate Variation – Roads Renewal					
Road resealing program that focusses on the reseal of all classes of roads assets in the Lithgow LGA utilising funds from an approved special rate variation					
Second Street, Littleton From First Street to End - Bitumen reseal 750m2	181,500			(181,500)	
Enfield Avenue, Lithgow	101,000			(101)007	
From Curtin Pl to Methven St & Curtin Pl to Bayonet St - Bitumen reseal 1040m2	251,978			(251,978)	
Unsealed Roads - Sealing Road Sealing program that focuses on the application of new bitumen seal to predet	termined roads ir	n the Lithgow Lo	ocal Government A	rea.	
Wolgan Road, Wolgan					
Resheet 1,000 metres of unsealed Wolgan Road with suitable road base material.  Note: Subject to grant funding	105,000	(105,000)			
Cullenbenbong Road and Glen Chee Road					
Resheet 1,400 metres of unsealed Cullenbenbong and Glen Chee Road with suitable road base material.	138,764		(138,764)		
Hassans Walls and Braceys Lookout Road					
Resheet 2,000 metres of unsealed Hassans Walls and Bracey's Lookout Road with suitable road base material.	195,000				(195,000)

### ROADS & INFRASTRUCTURE PROGRAM INCOME AND EXPENDITURE 2021-2022

Project	Project Costs	Funded from Grants \$	Funded from Developer Contributions \$	Funded from Special Rate Variation \$	Funded from Net Revenue/ Reserve \$	
Dunville Loop and Genowlan Road	Ψ	Orants v	Ψ	Variation \$	Reserve ψ	
Resheet 3,000 metres of unsealed Dunville Loop and Genowlan Road with suitable road base material.	275,000				(275,000)	
Rural Sealed Roads Renewals						
Carry out sealed road improvement to roads within rural townships as well as roads that serve to connect our rural townships and villages.						
Hartley Vale Road, Hartley Vale						
From Browns Gap Road to Bridge - 2 coat bitumen 2,800m2	280,000		(150,000)		(130,000)	
Urban Sealed Roads Renewal						
Road resealing program that focusses on the asphalt reseal of urban streets in Lithgo	ow, Wallerawang	g, Portland and l	_idsdale.			
Linemarking						
Various locations throughout the Local Government Area.	50,000				(50,000)	
Petra Avenue, Clarence						
Chifley Road to Donald Road 2 coat bitumen reseal - 8453m2	250,000				(250,000)	
Roads to Recovery Program						
Sodwalls/Tarana Road						
From Rydal Hampton Road to Tarana - 28,000m2	376,130	(376,130)				
Stephenson Street, Lithgow	208,700	(208,700)				

### ROADS & INFRASTRUCTURE PROGRAM INCOME AND EXPENDITURE 2021-2022

Project	Project Costs \$	Funded from Grants \$	Funded from Developer Contributions \$	Funded from Special Rate Variation \$	Funded from Net Revenue/ Reserve \$
Coalbrook Street to Geordie Street, Lithgow - 3,400m2 hotmix					
Purchas Street Lane, Portland					
From Frankfort Road to Thompson Street - 1,200m2 2 coat seal	93,870	(93,870)			
Clwydd Street Lane, Vale of Clwydd					
From Boundary Street to Clwydd Street - 925m2 hotmix reseal	166,500	(166,500)			
Thompsons Creek Road, Meadow Flat					
Entire unsealed length - new seal 2 coat bitumen 17,730m2	350,000	(200,000)	(150,000)		
Ray Crescent, Clarence Ray Crescent, Clarence					
Donald Road to Donald Road - 2 coat bitumen reseal 3430m2	220,000	(150,000)			(70,000)
Tablelands Way Tourist Route					
Replacement, repair and reseal of Mutton Falls Road.	603,337	(603,337)			
Plant Replacement Program	510,000				(510,000)



DELIVERY PLAN (2017-2022)	OPERATIONAL PLAN (2021-2022)				
Delivery Program Action (4 years)	Action	Deliverable	Target	Responsible Department	
BE1.4 Match infrastructure with development.	BE1.4.4 Provide a secure and reliable water reticulation system to residents of the Lithgow LGA.	Undertake asset renewals in accordance with Asset Management Plans	100% complete	Water and Wastewater	
		Develop Plans and Strategies to service new development areas Implement Smart Metering across the LGA			
		Review, update and adhere to Councils Drinking Water Management System			
		Review and update existing Best Practice Management Plans as required.			
	BE1.4.5 Provide a secure and reliable sewerage reticulation system to residents of the Lithgow	Design and construct Cullen Bullen Sewerage Scheme	100% complete		
	LGA.	Undertake asset renewals in accordance with Asset Management Plans			
		Develop Plans and Strategies to service new development areas including the West Bowenfels Release area			
		Review and update existing Best Practice Management Plans as required			
		Completion of the Lake Lyell Onsite Wastewater System upgrade			

### WATER INFRASTRUCTURE PROGRAM INCOME AND EXPENDITURE 2021-2022

Project	Project Costs \$	Funded from Grants \$	Funded from Water or General Revenue \$
Vickers Street Water Pumping Station			
Electrical upgrade	184,159		(184,159)
Farmers Creek Dam No. 2			
Refurbishment of Dam scour and replacement of scour valve with remote operated unit.	194,336		(194,336)
Oakey Park Water Treatment Plant			
Design and upgrade the soda ash dosing systems.			
Implementation of a staged batching system with variable dosing pumps, to achieve autonomous control of pH correction of the raw and treated water.	401,182		(401,182)
Clarence to Wallerawang Pipeline			
The objective of the project is to enable the Lithgow region to transition from a coal-based economy towards a more diverse and resilient economy by providing a dependable water source to new industries. A key site for the new industries is the site of the former Wallerawang Power Station. The proposal would pipe treated mine water from Clarence Colliery to the Wallerawang Power Station and include a new water treatment plant at Wallerawang.			
Note: Subject to Grant Funding and Corporate Contributions	7,301,783	(6,801,783)	(500,000)
Potable Water Stopvalve Testing			
The project will be to test stopvalves for operation and condition throughout the LGA on the LCC potable water system. The contractor who completes the testing will provide Council with a review of each valves position within the system, its position open or close, its ability to move and condition.	57,500		(57,500)

### SEWER INFRASTRUCTURE PROGRAM INCOME AND EXPENDITURE 2021-2022

Project	Project Costs \$	Funded from Grants \$	Funded from Sewer or General Revenue \$
Wallerawang No. 1 Sewerage Pumping Station			
Renewal of the Wallerawang No.1 Sewerage Pumping Station to modern standards. This will include new well, Emergency Storage, Switchboard, Valve pit and mechanical items.	1,150,000		(1,150,000)
Cullen Bullen Sewerage Scheme			
Design and construct Sewerage reticulation network and Sewerage Treatment Plant for Cullen Bullen Village	4,000,000	(4,000,000)	



DELIVERY PLAN (2017-2022)	OPERATIONAL PLAN (2021-2022)			
ACTION	Action	Deliverable	Target	Responsible Department
BE1.4 Match infrastructure with development.	BE1.4.1 Maintain and upgrade community buildings and structures to meet the needs of the community and ensure commercial viability.	Implement the General Asset Building Maintenance Program (including the Special Rate Variation Program) renewing priority assets within the Lithgow LGA.  Note: current condition, usage profile and available funding determine Priorities.	100% complete	Buildings & Recreation Facilities
	BE1.4.3 Manage community halls and theatres.	Number of bookings processed for the following community halls:  • Union Theatre  • Meadow Flat Hall  • Crystal Theatre  • Civic Ballroom	100% processed	Customer Service

### BUILDING & FACILITIES PROGRAM INCOME AND EXPENDITURE 2021-2022

Project	Project Costs \$	Funded from Special Rate Variation \$	Funded from Net Revenue/Grants \$		
Building program  Maintain and upgrade community buildings and structures to meet the needs of the community and ensure commercial viability.					
SRV - General Asset Building Maintenance	19,874	(19,874)			
Civic Ballroom  Replace iron roof on the Civic Ballroom for longevity of the asset  Sand and renew the Ball room floors including the Foyer, Main Hall and the dining room  Upgrades to the Civic Ballroom as an evacuation facility (dependent on grant funding)  Wallerawang Parks & Gardens Depot  Renovation and extension of staff meal room at Wallerawang Parks and Gardens shed. Also includes new door and widening of entry to allow storage of current mower in shed.	110,192 43,120 300,000		(110,192) (43,120) (300,000) (19,441)		
Lithgow Council Administration Building  Change room / shower facilities - redevelopment of the bottom floor external car park facilities.  Structural Assessment - Large Council Buildings  undertake a structural assessment of Council's large buildings, including the Admin Building, Library, Hartley Building, Civic Ballroom and Ashley Grandstand	48,000		(48,000)		



DELIVERY PLAN (2017-2022)	OPERATIONAL PLAN (2021-2022)				
ACTION	Action Deliverable		Target	Responsible Department	
BE1.2 We provide cultural and recreational infrastructure that meets the needs of the community.	BE1.2.1 Implement the CBD Revitalisation Action Plan.	Apply for funding to continue implementation. Actively work to identify viable funding opportunities to progress the Revitalisation project through future stages.	100% complete	Infrastructure Services	
	BE1.2.2 Develop and maintain gardens, parks, reserves, street trees and other public spaces.	Install or replace the following to enhance public amenity:  • Plant new street trees • Remove dangerous or damaging trees	Number of trees planted Number of trees removed	Buildings & Recreation Facilities	
		Install or replace the following in local parks as required, in consultation with the community and in line with their assessed priority:  Playground equipment  Shade structures  Park furniture  Replace soft fall.	100% complete	Buildings & Recreation Facilities	
		Continue to develop the Endeavour Park Precinct.  Continue to seek relevant funding opportunities to address priority projects, which relate to local sport and recreation infrastructure in the Lithgow LGA.	100% complete	Community & Culture Buildings & Recreation Facilities	

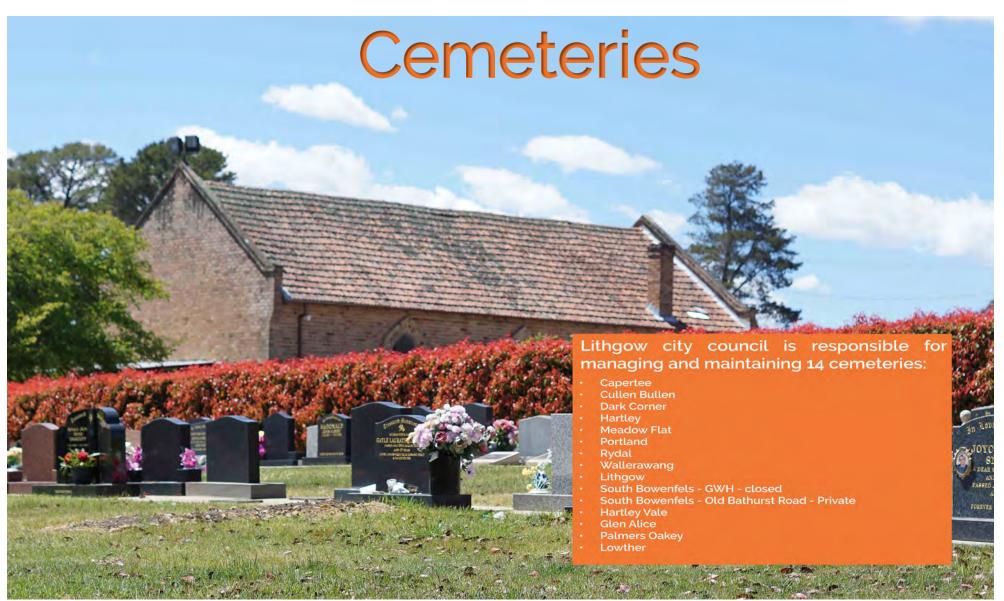
DELIVERY PLAN (2017-2022)	OPERATIONAL PLAN (2021-2022)			
ACTION	Action	Action Deliverable		Responsible Department
BE1.2 We provide cultural and recreational infrastructure that meets the needs of the community.	BE1.2.3 Manage and prepare playing fields ensuring availability for use except in exceptional wet weather conditions.	Complete the works identified for recreational facilities and sporting fields.	100% complete	Buildings & Recreation Facilities
	BE1.2.4 Farmers Creek developed to encourage environmentally sustainable recreational and tourist use.  Implement the Farmers Creek Precinct Master Plan in accordance with available funding.  Bushfire Local Economies Recovery Fund grant funded shared path and environmental works completed		100% complete	Community & Culture Environment
	BE1.2.5 Organise the Sports Advisory Committee meetings in accordance with the committee terms of reference.	Meetings held bi-monthly, with discussions held regarding the local strategic priorities of our local sporting organisations discussed.	100% of meetings held	Buildings & Recreation Facilities
	BE1.2.6 Provide support to recreational activities and organisation in accordance with Council's Financial Assistance Policy.	In consultation with Council, support provided to applicants for financial assistance to attend or participate in special events	100% of applications processed.	
	BE1.2.7 Improve the quality of life of rural village communities.	Implement the Village Improvement Plans in accordance with available funding.	100% complete	Community & Culture

### RECREATION PROGRAM INCOME AND EXPENDITURE 2021-2022

Project	Project Costs	Funded from Developer Contributions \$	Funded from Grants \$	Funded from Net Revenue \$
Farmers Creek Management Plan Implementation				
Further extension of Farmers Creek shared pathway, weed eradication and replanting works.				
Note: subject to grant funding	1,000,000		(900 000)	(100,000)
Watsford/Conran Ovals				
Installation of a new Exeloo	191,000	(191,000)		
Village Improvements Plan	30,000	(30,000)		
Playgrounds				
Upgrade and renew aged and non-compliant play equipment				
Kiddle Park (Church Street) – Install Playground	55,000	(31,000)		(24,000)
Lake Lyell - Upgrade Playground	55,000			(55,000)
Merv Crane Memorial Park, Cullen Bullen – Upgrade Playground	55,000			(55,000)
Carpark Renewal Program				
Marjorie Jackson Oval				
To seal the Carpark area and entrance to the fields	30,000			(30,000)
Lithgow Golf Club				
Sealing of the carpark	20,079			(20,079)
Adventure Playground Carpark	92,733	(92,733)		



DELIVERY PLAN (2017-2022)	OPERATIONAL PLAN (2021-2022)					
ACTION	Action	Deliverable	Target	Responsible Department		
BE1.2 We provide cultural and recreational infrastructure that meets the needs of the community.	ecreational infrastructure that meets the JM Robson Aquatic	<ul> <li>Number of:</li> <li>Patrons utilising the Aquatic Centre facilities.</li> <li>Bookings for the Kids Party Package</li> <li>Children using the Learn to Swim Program.</li> <li>Patrons using the exercise programs.</li> </ul>	5% increase	Buildings & Recreation Facilities		
		Number of reportable safety incidents at the Aquatic Centre.	0 incidents			



DELIVERY PLAN (2017-2022)	OPERATIONAL PLAN (2021-2022)					
ACTION	Action	Deliverable	Target	Responsible Department		
BE1.1 We provide a respectful cemetery service.	BE1.1.1 Monitor and report on the number of requests for maintenance or improvement received. Through high performance and customer focus, actively pursue positive feedback regarding services provided through the Cemeteries function.	Receipt of regular positive feedback.	>< 5 received	Infrastructure Services		
	BE1.1.2 Undertake improvements at the cemeteries.	Capital program of strategic renewal and improvement implemented(see below)	100% complete			

#### CEMETERIES PROGRAM INCOME AND EXPENDITURE 2021-2022

Project	Project Costs	Funded from Net Revenue Cost \$
Lithgow Cemetery		
Concrete path construction - Improve our cemetery infrastructure by renewing damaged and dangerous existing infrastructure, and adding pathways to expanding cemetery areas.	22,000	(22,000)
Hartley Cemetery - Construction of new fencing and entryway.	24,000	(24,000)



DELIVERY PLAN (2017-2022)		OPERATIONAL PLAN (2021-2022)				
ACTION	Action	Deliverable	Target	Responsible Department		
BE1.3 Provide an Environmental Health Inspections program.	BE1.3.1 Undertake activities identified in the Trade Waste Policy.	Number of properties inspected for non-compliance.	100 per annum	Water & Wastewater		
		Number of Inspections per property undertaken	2 per annum			
	BE1.3.2 Conduct public health and food inspections.	Number of required food safety assessments undertaken	100 per annum	Environment		
		Number of food safety complaints received per annum.	≤20 per annum			
		Number of critical and major non- compliance food safety outcomes notifications followed up by Council.	≤ 90% compliance outcomes.			
		All skin penetration premises inspected once per year.	100% complete			
		Conduct one inspection of each commercial swimming pool or spa per year and provide ongoing education.	100% complete			
		Conduct one inspection of cooling towers and associated systems annually.	100% complete			
		Complaints made in relation to cooling towers investigated, actions resolved or determined within 24 hours.	100% investigated			

DELIVERY PLAN (2017-2022)	OPERATIONAL PLAN (2021-2022)				
ACTION	Action	Deliverable	Target	Responsible Department	
BE1.3 Provide an Environmental Health Inspections program.	Inspections program. food inspections.	Always maintain a register of water cooling and warm water systems to ensure compliance with the Public Health (Microbial Control) Regulation.	100% complete		
		Undertake one inspection per Caravan Park annually.	100% complete		





#### NE2 – WE UNDERSTAND THE ENVIRONMENT

DELIVERY PLAN (2017-2022)	OPERATIONAL PLAN (2021-2022)					
ACTION	Action	Deliverable	Target	Responsible Department		
NE2.1 Our natural environment is improved	NE2.1.1 Implement an inspection regime of systems and take appropriate action	Undertake inspections of septic systems.	10 per month	Environment		
and protected.	where systems are failing.	Monitor service records for aerated wastewater systems	10 per week			
	NE2.1.2 Provide a forum for Environmental Groups to discuss matters relating to the environment and advice Council.	Conduct meetings of the Environmental Advisory Committee in accordance with the terms of reference.	4 meetings per annum			
	NE2.1.3 Improve the community's knowledge of environmental issues.	Conduct waste education activities in association with Council's Waste Contractor.	Minimum of 2 per annum	Waste Services		
	NE2.1.4 Provide the Alternate Fuel Rebate for the replacement of coal heaters with cleaner heating alternative to Lithgow, Wallerawang, Portland and Villages.	90% of Alternate Fuel Rebate applications processed within 30 days.	Number of rebates paid.	Environment		
	NE2.1.5 Plan or assist in coordinating activities that raise awareness and positively engage the community in managing their natural environment.	Community engagement activities conducted.	4 per annum	Environment		

#### NE2 – WE UNDERSTAND THE ENVIRONMENT

DELIVERY PLAN (2017-2022)				
ACTION	Action	Deliverable	Target	Responsible Department
NE2.1 Our natural environment is improved and protected.	NE2.1.6 Attend Lithgow Oberon Landcare Association and other land care groups and provide support.	Landcare Coordinator to attend meetings as required.	100% of meetings attended.	
	NE2.1.7 Promote Lithgow City Council's involvement in Landcare activities through media, social media, website, Landcare newsletter and activity Calendar.	4 media releases per annum  Regular posts on Lithgow City Council Facebook page.  Calendar of activities developed and promoted.  2 Landcare newsletters distributed per annum	100% complete	
	NE2.1.8 Link funding opportunities to groups, projects and activities in the area. Distribute information and assist where applicable in helping groups to acquire funding.	Seek opportunities to increase funding for environmental activities.	100% complete	
NE2.2 Minimise negative impacts on the environment.	NE2.2.1 Control environmental and/or noxious weeds on public land through Council and/or services provided by the Upper Macquarie County Council.	Weed control undertaken along Farmers Creek, priority public roads and open spaces.	100% complete	Buildings & Recreation Facilities

## NE2 – WE UNDERSTAND THE ENVIRONMENT

DELIVERY PLAN (2017-2022)	0	PERATIONAL PLAN (2021-2022)		
ACTION	Action	Deliverable	Target	Responsible Department
NE2.2 Minimise negative impacts on the environment.	NE2.2.2 Undertake energy audits of Council buildings/facilities and consider recommendations in the Operational Plan.	Investigate energy efficiency opportunities at water and wastewater plants.	100% complete	Water and Wastewater
	NE2.2.3 Comply with the Environment Protection Licences for:  Lithgow Sewerage Treatment Plant  Lithgow Water Treatment Plant  Portland Sewerage Treatment Plant  Wallerawang Sewerage Treatment Plant	Number of incidences of non-compliance identified in relation to Sewerage Treatment Plant facilities.	100% of incidences reported	
	NE2.2.4 Comply with the environment protection licences for Lithgow Solid Waste Facility and Portland Garbage Depot.	Number of incidences of non-compliance identified in relation to waste management facilities.	Nil non- compliances	Waste Services
	NE2.2.5 To fulfil Council's appropriate regulatory authority responsibilities under the Protection of the Environment Operations Act.	Respond to pollution incidents within 24 hours where Council is the appropriate Regulatory Authority.	100% complete	Environment



# NE1 – WE USE OUR RESOURCES WISELY

DELIVERY PLAN (2017-2022)		OPERATIONAL PLAN (2021-2022)			
ACTION	Action	Deliverable	Target	Responsible Department	
	NE1.1.1 Provide garbage disposal facilities within the LGA.	Number of kerbside collection bins reported as missed from collection.	<10 per month	Waste Services	
		Amount of kerbside collection waste diverted from landfill	>20%		
		Provide a green waste collection service to residents in Lithgow, Lidsdale, Marrangaroo, Portland, Rydal and Wallerawang.	4 per annum		
	NE1.1.1 Provide garbage disposal facilities within the LGA.	Provide a clean-up collection service to residents.	2 per annum	Waste Services	
		Assist in the provision of the Chemical Collection Service provided by NetWaste.	Kg of chemicals collected annually		
		Attend meetings and participate in NetWaste Programs considered beneficial for the Lithgow LGA	Attend 1 Meeting per annum		
		Undertake an Environmental Education Program targeting school aged children.	100% complete		

#### WASTE INFRASTRUCTURE PROGRAM INCOME AND EXPENDITURE 2021-2022

Project	Project Costs \$	Funded From Waste Revenue \$
Lithgow Solid Waste Facility Development		
This project will fund the implementation of leachate management, landfill development and rehabilitation of areas filled under the new filling plan. Lining and leachate management are now requirements of the Lithgow SWF Environmental Protection Licence with the EPA.	138,000	(138,000)
Hampton Transfer Station		
Improved security at Hampton Transfer Station including fencing, security camera, and new gate and concreting.	20,000	(20,000)
Portland Landfill.		
Provide site amenities at Portland landfill site shed with toilet and mealroom.	50,000	(50,000)
Meadow Flat Transfer Station		
Undertake maintenance to Meadow Flat Transfer Station cage to repair gates and gaps.	20,000	(20,000)
Wallerawang Landfill		
Rehabilitation of completed areas at Wallerawang Landfill in accordance with EPA guidelines.	95,000	(95,000)
Rural Landfills		
New trenches/cells at rural landfills within Lithgow LGA.	40,000	(40,000)
Waste Strategy		
Update the Lithgow Council Waste Strategy in line with recent changes in the waste industry including the upcoming EPA 20 Year Waste Strategy.	30,000	(30,000)




## NE1 – WE USE OUR RESOURCES WISELY

DELIVERY PLAN (2017-2022)	OPERATIONAL PLAN (2021-2022)				
ACTION	Action	Deliverable	Target	Responsible Department	
NE1.2 Implement total water cycle management practices.	NE1.2.1 Provide a secure and reliable water reticulation system to residents of the Lithgow LGA	Undertake a Water Loss Management Program and implementation of its actions to achieve a reduction in Unaccounted for Water to less than 25%.	25% reduction achieved	Water and Wastewater	
	NE1.2.2 Provide stormwater infrastructure to allow for sustainable growth and development of the area and alleviate flooding.	Continue to forward plan and improve the capacity and resilience of Lithgow's stormwater infrastructure in line with ongoing development and growth of the city.	100% complete	Infrastructure Services	
	NE1.2.3 Protect the catchment around Farmers Creek Dam.	Provide drinking water to residents with the Farmers Creek Reticulated Supply System in accordance with the Australian Drinking Water Guidelines.	100% compliance	Water and Wastewater	
	NE1.2.4 Conduct routine monitoring of Council's reticulated drinking water supplies.	Percentage of water samples undertaken as part of the NSW Health Drinking Water Monitoring Program	100% per annum		
	NE1.2.5 Purchase water from State Water to supply Cullen Bullen, Glen Davis, Lidsdale, Portland, Wallerawang and Marrangaroo.	Water purchased from Fish River Water Supply.	Total Kilolitres per quarter		

#### DRAINAGE PROGRAM INCOME AND EXPENDITURE 2021-2022

Project	Project Costs	Funded from Special Rate Variation \$
SRV - General Asset Drainage Maintenance	17,791	(17,791)
Urban Drainage Improvements  Repair of existing and installation of new (where required) urban drainage infrastructure		
Kerb & gutter renewal – rural drainage	78,797	(78,797)





# GL2 – MOVING TOWARDS A SUSTAINABLE COUNCIL

DELIVERY PLAN (2017-2022)	0	OPERATIONAL PLAN (2021-2022)				
ACTION	Action	Deliverable	Target	Responsible Department		
GL2.1 Revenue opportunities, cost savings and/or efficiencies are achieved.	GL2.1.1 Service level reviews will be undertaken in accordance with the Fit for the Future Improvement Plan.	A minimum of 2 Service Level Reviews will be undertaken per annum.	100% complete	Corporate		
	GL2.1.2 Manage and monitor Council's finances.	Annual Financial Statements prepared, audited and lodged with the Office of Local Government by 31 October.	100% complete	Finance		
		Complete implementation of the asset field works mobility solution.	100% complete	Information Technology		
	GL2.1.3 Report on the outcome of Council's performance against the Delivery Program.	Six Monthly Report prepared and reported to Council by 28 February.	100% complete	Corporate		
		Annual Report prepared, adopted by Council and submitted to the Office of Local Government by 30 November.	100% complete			
	GL2.1.4 Planning agreements are negotiated and administered according to the adopted policy.	Development contributions collected and administered in accordance with the adopted Contributions Plan and Planning Agreements.	100% complete	Development		
GL2.2 Use modern operating systems and apply contemporary practices.	GL2.2.1 Maintain Council's fleet of plant and equipment to the satisfaction of internal and external customers.	Plant and fleet maintained to ensure maximum availability of plant and equipment assets adequately fulfil their role and facilitate the completion of local maintenance, renewal and construction requirements.	100% complete	Infrastructure Services		

# GL2 – MOVING TOWARDS A SUSTAINABLE COUNCIL

DELIVERY PLAN (2017-2022)	0	OPERATIONAL PLAN (2021-2022)			
ACTION	Action	Deliverable	Target	Responsible Department	
GL2.2 Use modern operating systems and apply contemporary practices.	optimise the sharing and coordination of resources and information.	Attend Western Sydney Region of Councils board meetings quarterly.	4 per annum	Executive	
		Attend the Local Government NSW Conference.	100% complete	Executive	
GL2.3 Provide effective risk and safety practices.	GL2.3.1 Ensure the integrity and security of Council's records.	Assess determine and respond to complaints in accordance with GIPA Act and procedures.	100% processed	Information Technology	

## GL3 – WE ARE ALL VALUED CITIZENS

DELIVERY PLAN (2017-2022)	OPERATIONAL PLAN (2021-2022)				
ACTION	Action	Deliverable	Target	Responsible Department	
GL3.2 Responsive and efficient services.	GL3.2.1 Ensure efficient customer service standards:  Internal and external customer feedback  Monthly reporting completed within days.	<ul> <li>Number of:</li> <li>Section 68 Solid Fuel Heater applications registered within 2 days.</li> <li>On-Site Sewer Management Applications registered within 2 days.</li> <li>Complying Development Applications registered within 2 days.</li> <li>Water Applications registered within 2 days</li> <li>Complying Development Applications registered within 2 days</li> <li>Section 96 Modification of Consent applications registered within 2 days</li> <li>Community Hall Bookings processed within 14 days.</li> <li>Quotes for applications issued on request.</li> <li>Subdivision Certificate requests registered within 2 days.</li> <li>Action Requests registered daily.</li> <li>Certificates processed within 14 days.</li> <li>Development Applications registered within 2 days.</li> <li>Construction Certificates registered within 2 days.</li> <li>Sewer Applications registered within 2 days.</li> </ul>	100% processed within required timeframes	Customer Service	

## GL3 – WE ARE ALL VALUED CITIZENS

DELIVERY PLAN (2017-2022)		OPERATIONAL PLAN (2021-2022)				
ACTION	Action	Deliverable	Target	Responsible Department		
GL3.2 Responsive and efficient services.	<ul> <li>GL3.2.2 Issue certificates including:</li> <li>Building Certificates</li> <li>Subdivision Certificates.</li> <li>Development Applications</li> <li>Construction Certificates</li> <li>Section 10.7 Planning certificates (zoning certificates)</li> </ul>	<ul> <li>Average days to process – 28 days</li> <li>Average days to process – 21 days</li> <li>determined within 45 calendar days (net days median timeframe)</li> <li>determined within 45 calendar days (net days median timeframe)</li> <li>Average days to process – 3 days with 100% processed within 10 working days</li> </ul>	Certificates processed within legislative timeframes	Building & Development		

# How we communicate & engage









DELIVERY PLAN (2017-2022)	0	PERATIONAL PLAN (2021-2022)		
ACTION	Action	Deliverable	Target	Responsible Department
planning and decision-making processes of Council.	G1.1.1 Prepare, review and implement Asset Management Plans and Policies.	Collection of asset attributes location and condition assessment data for preparation of Asset Management Plans and Policies for Transport, Buildings and Stormwater and Other Structures assets.	100% complete	Infrastructure Services
	GL1.1.2 Ensure our plans and strategies reflect how Council will respond to community needs within organisational capacity.	Develop a Floodplain Risk Management Study and Plan Plan prepared, consulted upon and adopted.	100% complete	Strategic Land Use Planning
		Prepare a Local Housing Strategy Strategy prepared, consulted upon and adopted	100% complete	Strategic Land Use Planning
	Finalise Rural and Rural Residential Strategy Plan prepared, consulted upon and adopted	100% complete	Strategic Land Use Planning	
GL1.1 Our community is involved in the planning and decision-making processes of Council.	GL1.1.2 Ensure our plans and strategies reflect how Council will respond to	Review and update the Integrated Planning & Reporting Framework (IPR) in accordance with legislated requirements.	100% complete	Corporate

DELIVERY PLAN (2017-2022)	С	OPERATIONAL PLAN (2021-2022)			
ACTION	Action	Deliverable	Target	Responsible Department	
	community needs within organisational capacity.	Review and update the Community Engagement Strategy for the IPR Framework.			
		Review & Update the Community Strategic Plan			
		Develop the 2023-2026 Delivery Program			
		Review and Update the Resourcing Strategy			
		Long-Term Financial Plan			
		Workforce Plan			
		Strategic Asset Management Plan			
		Prepare the annual Operational Plan in accordance with the requirements of the Local Government Act and Regulations.	100% complete	Corporate	
		Complete the Traffic Study for the Marrangaroo Urban Release Area and commence a planning proposal to implement the Marrangaroo Masterplan.	100% complete	Strategic Land Use Planning	
GL1.1 Our community is involved in the planning and decision-making processes of Council.	GL1.1.2 Ensure our plans and strategies reflect how Council will respond to community needs within organisational capacity.	Review and update the Lithgow Local Environmental Plan in response to owner initiate planning proposals in accordance with Gateway Determination timeframes.	100% complete	Strategic Land Use Planning	

DELIVERY PLAN (2017-2022)	O	PERATIONAL PLAN (2021-2022)		
ACTION	Action	Deliverable	Target	Responsible Department
	Undertake a review of council's  Development Contributions Framework including Planning Agreements and Development Contributions Plans.	100% complete		
		Prepare a Housekeeping Local Environmental Plan to review and update the Lithgow Local Environmental Plan 2014 in accordance with Gateway Determination.	100% complete	Strategic Land Use Planning
		Update HeritageNSW databases for council's heritage schedule of the Lithgow Local Environmental Plan.	100% complete	Strategic Land Use Planning.
		Apply for funding to undertake a comprehensive Flora Survey for Hassans Walls Reserve.	100% complete	Environment
		Apply for funding to develop an <b>Evacuation Plan for the Wolgan Valley</b>	100% complete	Infrastructure Services
GL1.1 Our community is involved in the planning and decision-making processes of Council.	anning and decision-making processes an open and democratic manner.	Ordinary Meetings of council held on the fourth Monday of each month except for December. Extra-Ordinary Meetings held as required.	100% complete	Executive
		Number of Council decisions made at meetings closed to the public.	≤ 10	Executive

# GL1 – OUR COUNCIL WORKS WITH THE COMMUNITY DELIVERY PLAN (2017-2022) ACTION Action Deliverable Councillor attendance at council meetings. 100% attended attended.

## GL3 – WE ARE ALL VALUED CITIZENS

DELIVERY PLAN (2017-2022)		OPERATIONAL PLAN (2021-2022)		
ACTION	Action	Deliverable	Target	Responsible Department
GL3.1 We provide prompt, knowledgeable, friendly and helpful advice.	GL3.1.1 Support Councillors in their role.	Provide information to Councillors regularly in the form of briefing sessions, memos, email and meetings.	100% complete	Executive
		Identify Councillor's training requirement in the Training Plan and complete training.	100% complete	Executive
	GL3.1.2 Disseminate concise and effective information to the community about Council's programs, policies and activities.	Produce and deliver Council Connections eNewsletter	100% complete	Corporate
		Provide information through the Council Column weekly in the Village Voice.	52 per annum	Executive
		Produce and distribute Media Releases weekly.	100% complete	
		Maintain Council's website to accurately reflect Council's programs, policies and activities of the time.	100% complete	Information Technology
		Monitor and update Council's social media presence to accurately reflect Council's programs, policies and activities of the time.	100% complete	Corporate Communications
	GL3.1.3 Celebrate Local Government Week by undertaking activities that focuses on Council in the community.	Provide information and/or undertake activities that promote Council to the community.	100% complete	Executive


#### COMMUNITY ENGAGEMENT INCOME AND EXPENDITURE 2021-2022

Project	Project Costs \$	Grant Funding \$	Funded from Planning Reserve \$
Hassans Walls Reserve Flora Survey			
A comprehensive flora survey is required under the Hassans Walls Reserve Plan of Management.			
Note: this project is subject to grant funding.	60,000	(60,000)	
Lithgow Housing Strategy			(50,000)
To analyse local housing needs and conditions. To provide the framework for responding to housing issues that			
arise from population change and housing market trends, co-ordination of services and protection of urban amenity. It will inform future LEP amendments for the density and zoning controls etc.	50,000		
Evacuation Plan for the Wolgan Valley		(300,000)	
Note: this project is subject to grant funding	300,000		



DELIVERY PLAN (2017-2022)	OPERATIONAL PLAN (2021-2022)				
ACTION	Action	Deliverable	Target	Responsible Department	
GL3.3 Encourage a motivated and adaptive workforce.	GL3.3.1 Ensure the organisational structure is relevant to the organisations' needs/service development.	Implement the Workforce Plan.  • Leadership Program.  Review Council's operational requirements to identify areas where 'Seasonal Workforce' could be utilised to meet operational targets.	100% complete Annual	Organisational Development	
	GL3.3.2 Enhance the skills and knowledge of the workforce.	Prepare and implement the annual draft Training Plan from training objectives identified in the annual performance appraisals of staff by 30 November.	100% complete		

ORGANISATIONAL DEVELOPMENT PROGRAM INCOME AND EXPENDITURE 2021-2022			
Project	Project Costs \$	Funded from StateCover Contribution \$	
Lithgow Council Safety Day Out - Staff education and training day	25,000	(25,000)	



#### GL2 – MOVING TOWARDS A SUSTAINABLE COUNCIL

DELIVERY PLAN (2017-2022)	OPERATIONAL PLAN (2021-2022)			
ACTION				
apply contemporary practices.	GL2.2.1Investigate processes/applications/technologies to increase efficiencies and reduce costs.	Implement the new systems to increase efficiencies and reduce costs.	100% complete	Information Technology
	GL2.2.4 Ensure high service levels of Council's information and communications network.	PC's and servers replaced in accordance with priority program.  Ensure all software licencing is current.	100% complete	

#### INFORMATION TEC\\HNOLOGY PROJECTS INCOME AND EXPENDITURE 2021-2022

Project	Project Costs \$	Funded from Net Revenue \$
Cyber Security Program		
Ensuring network and data security through projects such as security audits and policy review	20,000	(20,000)
PC/Server Replacement Program		
PCs and servers updated as required. IPads made available for staff working in the field.	52,500	(52,500)
Customer Request Management System Upgrade		
To improve capture of customer request and improved customer experience, and reporting	98,900	(98,900)

# INFORMATION TEC\\HNOLOGY PROJECTS INCOME AND EXPENDITURE 2021-2022

Project	Project Costs \$	Funded from Net Revenue \$
HR Modules		
To implement Employee Development and training modules linked to the HR/Payroll system.	48,400	(48,400)



# Revenue Policy

Council's Revenue Policy is detailed in its Resourcing Strategy and consists of:

- The Long-Term Financial Plan;
- The Strategic Asset Management Plan; and
- The Workforce Plan

The Resourcing Strategy identifies the resources required to implement the strategies established by the Community Strategic Plan that will be delivered through the Delivery Program and Operational Plan including:

- The levels of service the community expects in terms of asset management;
- The cost of any proposed major works or programs and the impact these may have on council's financial sustainability;
- Proposed scenarios which may be applied to achieve the strategic objectives;
- Whether external funding may be available for some projects;
- The implications of the Community Strategic Plan in terms of the Council's workforce planning; and
- The ongoing operational costs of council.

## Long Term Financial Plan - 10 years

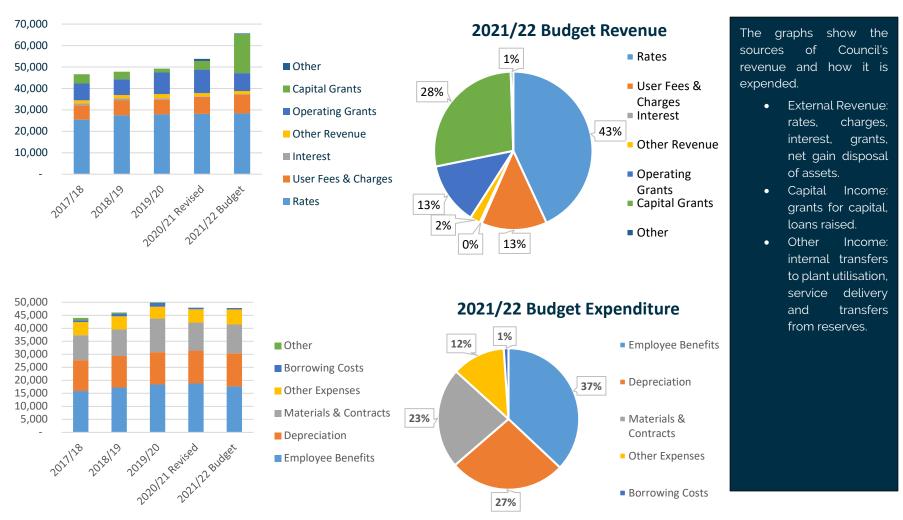


## Fees & Charges

The proposed fees to be levied are detailed in the Fees and Charges 2021/22 document.

Council's full suite of documents within the Integrated Planning and Reporting Framework can be viewed on Council's website <a href="https://www.council.ithgow.com/ipr">www.council.ithgow.com/ipr</a>

# 2021/22 Revenue & Expenditure



2021/22– 2022/23 Budget – Income and Expenditure Funds Consolidated (\$'000)			
	2021/22	2022/23*	2023/24*
Operating income	65,640	52,235	54,466
Operating expenditure	47.783	48,156	48,530
Operating result	17,857	4,080	5,936
Operating result before capital	(301)	(538)	1,009

<sup>\*</sup>Based on LTFP scenario 3 www.council.iithgow.com/ipr

Cashflow Statement 2021/22 Budget	
Cash Flows from Operating Activities	
Receipts:	
Rates and Annual Charges	28,335
User Fees and Charges	8,666
Interest and Investment Revenue Received	265
Grants and Contributions	24,447
Bonds and Deposits Received	-
Other	1,309
Payments:	
Employee Benefits and On-Costs	(17,544)
Materials and Contracts	(11,803)
Borrowing Costs	(522)

Bonds and Deposits Refunded	-
Other	(5,834)
Net Cash Provided (or used in) Operating Activities	27,318
Cash Flows from Investing Activities	
Receipts:	
Sale of Investment Securities	1,680
Payments:	
Purchase of Infrastructure, Property, Plant and Equipment	(24,979)
Net Cash Provided (or used in) Investing Activities	(23,299)
Cash Flows from Financing Activities	
Payments:	
Repayment of Borrowings and Advances	(1,463)
Net Cash Provided (or used in) Investing Activities	(1,463)
Net Increase/Decrease) in Cash and Cash Equivalents	2,555
plus: Cash, Cash Equivalents and Investments - Beginning of Year	21,728
Cash and Cash Equivalents - End of Year	24,283

Capital Budget 2021/22 – 2023/24*			
	2021/22 \$'000	2022/23* \$'000	2023/24 <b>*</b> \$'000
	General Fund		
Buildings & Infrastructure			
Asset Renewals	10,233	9,400	10,016
New Assets	1,651	-	-
	Other Assets		
Asset Renewals	563	856	859
New Assets	187	661	1,035
	Water Fund		
Asset Renewals	780	1,732	1,749
New Assets	7,302	-	-
Sewer Fund			
Asset Renewals	1,210	2,419	2,338
New Assets	4,000	1,575	-
Total Capital	25,925	16,643	15,997

<sup>\*</sup> Based on LTFP scenario 3 capital program <u>www.council.lithgow.com/ipr</u>

Capital Works Program 2021/22 – Funding Sources	
General Fund Revenue	2,195
Waste Fund Revenue	208
Water Fund Revenue	1,280
Wastewater Fund Revenue	1,210
SRV	696
S7.11 & S7.12 Contributions	707
Capital Grants & Contributions	19,132
Reserves	498
Total Capital Program	25,925

Capital Works Program 2021/22	
Bridges	5,118,774
Buildings	1,303,553
Cemeteries	46,000
Footpaths	75,000
Information Technology	259,800
Plant Replacement	510,000
Recreation	1,165,000
Roads	3,774,576
Other Transport	142,812
Village Improvements	30,000
Waste	208,000
Wastewater	5,210,000
Water	8,081,460
Total Capital Program	25,924,975

## **Ordinary Rates**

Council has 4 categories of ordinary rate, being residential, farmland, business and mining. These categories are further divided into subcategories for residential and business. An ordinary rate will be applied to each parcel of rateable land within the Local Government Area in 2021/2022.

In 2019, IPART approved a Special Rate Variation (SRV) for an increase of 9.0% (including rate peg). The rate increase is retained in the Council's general income base permanently. The Operational Plan includes income and expenditure from the approved SRV.

Land valuations as at 1 July 2019 will be applied for the 2021/2022 annual rate levy.

### Interest

In accordance with section 566(3) of the *Local Government Act 1993*, the Minister for Local Government determines the maximum rate of interest payable on overdue rates and charges. The maximum rate of interest payable on overdue rates and charges for the period 1 July 2021 to 30 June 2022 (inclusive) will be 6.0% per annum.

Residential			
Category/Sub- Category	Base Amount (\$)	Ad Valorem Amount (c in the \$)	Yield
Residential/Lithgow	332.50	0.52705	4,949,176.27
Residential/Portland	274.40	0.40436	516,557.69
Residential/Wallerawang	289.70	0.39048	543,622.54
Residential/Other	233.60	0.25544	2,093,964.11
	Farmlar	nd	
Farmland	433.50	0.21686	2,112,838.82
	Busines	ss	
Business/Lithgow	468.20	2.01378	1,784,953.10
Business/Portland	468.20	1.23737	53,733.52
Business/Wallerawang	468.20	1.21650	122,515.48
Business/Other	317.20	0.32888	189,638.09
Business/Power Station – Mt Piper	10,200.00	1.51994	47,134.54
Mining			
Mining	11,461.75	1.79962	1,809,906.39
Total Estimated Yield 14,224,040.54			

## Special Rates

### **Parking**

The special rate for parking for 151 CBD properties will continue within the designated area of Lithgow. At the Council meeting held on 26 November 2018 it was resolved:

THAT Council take the following action from the 2019/20 financial year:

- Utilise the parking special rate for Lithgow CBD capital works and maintenance.
- 2. Determine a specific program of works and activities which will be funded from the parking special rate for inclusion in each year's Operational Plan.
- 3. Any parking special rate funds not utilised in a financial year be placed in an internally restricted reserve for future Lithgow CBD capital works and maintenance.
- 4. That the outcome of the program is reported to Council annually and that the program is reviewed in 5 years.

### 18 - 349 RESOLVED

The ad valorem rate and estimated yield is provided below.

The remaining Parking Special Rate income will be allocated to the Main Street Revitalisation project as a co-contribution should grant funding be approved. Any parking special rate funds not utilised will be placed in an internally restricted reserve for future Lithgow CBD capital works and maintenance.

### Special Variation to Ordinary Rates

In 2019, IPART approved a Special Rate Variation for an increase of 9.0% (including rate peg). The rate increase will be retained in the Council's general income base permanently.

The **special Rate Variation** expenditure program is included over page.

Parking Special Rate Income		
	Ad Valorem Amount (\$)	Estimated Yield (\$ GST Exclusive)
Designated area of Lithgow	0.74832	261,495.24

Parking Special Rate – Program of Works		
Project	Budget (\$)	
CBD Street Sweeping	95,737	
Main Street Banner Program	21,900	

#### Special Rate Variation Program 2021/22 s508 (2) of the Local Government Act 1993 \$ **Program** Measurement Reporting Transport Second Street, Lithgow 181,500 Road renewal works completed. Enfield Avenue, Lithgow 251,978 Report 'on-the-ground' works undertaken in the **Total Road Renewal** 433,478 Six-Monthly Progress Report and Annual Report. General Asset Transport Maintenance 104,652 Maintenance works completed. **Total Transport SRV Program** 538,130 **Drainage infrastructure** Drainage renewal works **Urban Drainage Improvements** 78,797 completed. **Total Drainage Renewal** 78,797 Report on works completed in the Six-Monthly Progress Report and Annual Report. General Asset Drainage Maintenance 17,791 Maintenance works completed. **Total Drainage SRV Program** 96.588 **Buildings** Lithgow Library Parapet and Awning 183,859 Buildings & Facilities renewal works completed. **Total Buildings Renewal** 183,859 Report on works completed in the Six-Monthly Progress Report and Annual Report General Asset Building Maintenance 19,874 Maintenance works completed.

203,733

\$838,451

**Total Buildings SRV Program** 

**TOTAL EXPENDITURE SPECIAL RATE VARIATION** 

## S7.11 and S7.12 Levy Contributions

Council has undertaken a review of its Development Contributions Framework and has proceeded with the introduction of S7.11 and S7.12 (formerly Section 94A) Levy Plans that will apply across the LGA.

Note: The table below identifies the S7.11 and S7.12 Levy Contribution portion only for each project.

Proposed 3 Year Works Program – S7.11 and S7.12 Levy Contributions			
	2021/22 \$	2022/23 \$	2023/24 \$
Transport			
Rural Roads Rehabilitation	438,764	150,000	150,000
Open Space and Recreation Facilities			
Aquatic Centre Stage 4 – Loan Repayments	100,000	100,000	100,000
Civic, Community & Cultural Facilities			
CCTV Cameras in Main Street, Lithgow	16,000	16,000	16,000
Village Improvement Program	30,000	30,000	30,000
Total Expenditure Section 94A	584,764	296,000	296,000

## Charges

Council proposes to make the following annual charges:

### **Sewerage Charges**

Council has reviewed the sewerage access and usage charges for 2021/22. There is no change to annual sewerage access charges. The discharge usage fee (business) will increase from \$2.20 per KL to \$2.24 per KL.

Access charges are based on the size of metered water connection with usage being calculated based on water consumption and a Sewer

Discharge Factor (SDF). The SDF is the ratio of water consumption to the total water consumption. A typical value is 0.95 for non-residential and may need to be calculated for business categories that have no Guideline value.

Council has reduced the developer sewerage charges for the Wallerawang area. The reason is that that Council considers that the calculated charge is cost-prohibitive and would have discouraged development in this area. A cross-subsidy amount of \$2 has been calculated and has been added to the annual sewer charges across the LGA.

# Sewerage Charges Non-Rateable Properties

Annual Sewerage Access Charge			
Туре	Charge (\$)	Estimated Yield (\$)	
Non-Rateable 20mm	510.00	20,808	
Non-Rateable 25mm	510.00	918	
Non-Rateable 32mm	560.00	0	
Non-Rateable 40mm	610.00	2,562	
Non-Rateable 50mm	680.00	7,752	
Non-Rateable 80mm	730.00	876	
Non-Rateable 100mm	800.00	4320	
Total Estimated Yield		37,236	

Sewerage Usage Charges		
Туре	Charge (\$)	
Non-Residential (most commonly 95% of water usage)	2.24	

# Sewerage Charges Rateable Properties

Annual Sewerage Access Charge			
Туре	Charge (\$)		Estimated Yield (\$)
Residential	936	.00	6,830,928
Non-Residential 20mm	510	.00	142,928
Non-Residential 25mm	510	.00	11,144
Non-Residential 32mm	560	.00	4,788
Non-Residential 40mm	610	.00	6,387
Non-Residential 50mm	680.	.00	30,362
Non-Residential 80mm	730	.00	0
Non-Residential 100mm	800	.00	7,600
Total Estimated Yield			7,034,136
Sewerage Usage Charges			
_			

Sewerage Osage Charges		
Туре	Charge (\$)	
Business (most commonly 95% of water usage)	2.24	

# Sewerage Trade Waste Charges

### Trade Waste Charge

nade waste Charge				
Fee description	Charge (\$)	Category		
Application Fee - category A / A2	45.21	Low risk - Includes commercial premises not preparing hot food		
Application Fee – category B	68.07	Medium risk - Includes commercial premises preparing hot food		
Application Fee – category C	139.19	High risk – less complex pre-treatment		
Annual Charge – category A / A2	155.00	Low risk - Includes commercial premises not preparing hot food		
Annual Charge – category B	230.12	Medium risk - Includes commercial premises preparing hot food		
Annual Charge – category C	422.66	High risk – less complex pre-treatment		
Discharge Fee – category A	2.10	Discharger with approved pre-treatment		
Discharge Fee - category A	10.00	Discharger without approved pre-treatment		
Discharge Fee - category B	2.10	Discharger with approved pre-treatment		
Discharge Fee - category B	22.00	Discharger without approved pre-treatment		
Discharge Fee - category B	2.10	Discharger with approved pre-treatment		
Discharge Fee – category B	22.00	Discharger without approved pre-treatment		
Total Estimated Yield		\$80,000		

## Stormwater Charges

The following stormwater charges will be levied on all residential and business properties within identified urban areas (except those, which are vacant, land).

There is **no increase** proposed to the residential stormwater levy for 2021/2022 which will remain at \$25 per residential assessment, \$12.50 per strata unit and \$25 per 350 square metres or part thereof for businesses with a cap on business properties of \$1,500.

Income raised from the stormwater charge is allocated to both capital and recurrent projects relating to new or additional stormwater management services such as the:

- Construction & maintenance of drainage systems, pipes basins & waterways
- Stormwater treatment
- Stormwater reuse projects
- Stormwater pollution education campaigns
- Inspection of commercial & industrial premises for stormwater pollution prevention
- Stormwater pollution incidents
- Water quality
- Flood management
- Stormwater Management

Stormwater Charges			
Туре	Charge (\$)	Estimated Yield (\$)	
Residential	25.00	157,175	
Strata Unit (Residential)	12.50	1,963	
Business	25.00 per 350sq metres (\$1,500 Cap)	86,876	
Total Estimated Yield		246,013	

# Waste Charges

There is a proposed increase of 2.0% on garbage services and a 10.15% increase on rural waste disposal charges to cover increased costs.

Waste Charges			
Type of Service	Charge (\$) (GST ex)	Estimated Yield (\$) (GST ex)	
Residential	469.00	4,035,980	
Business	469.00	287,497	
Non-Rateable	469.00	60,501	
Unoccupied Urban (GST applies)	204.11	105,117	
Rural (GST applies)	155.91	374,808	
Additional Waste and Recycling	469.00	1,407	
Additional Waste	234.50	1,173	
Additional Recycling	81.60	163	
Total Estimated Yield		4,866,644	

# Water Charges

The residential or business water availability charge will be levied on all rateable and non-rateable properties which are connected to Council's reticulated water supply system. Water usage charges will be levied to all proprieties using Council's reticulated water supply system.

Water access charges will increase at various rates depending on meter size and Tier 1 usage charges will increase by 1.2% (from \$3.31/kl to 3.35/kl).

# Water Charges all Users

Annual Access Charge			
Туре	Charge (\$)	Estimated Yield (\$)	
20mm Connection	205.00	1,677,720	
25mm Connection	205.00	18,655	
32mm Connection	485.00	5,820	
40mm Connection	815.00	23,635	
50mm Connection	1,095.00	86,505	
80mm Connection	2,100.00	4,200	
100mm Connection	3,000.00	69,000	
Total Estimated Yield		1,885,535	

Water Usage Charges - Residential		
Kilolitres Used	Charge (\$)	
o – 250 Residential	3.35 / kl	
250+ Residential	4.98 / kl	

water Osage Charges - Business		
Kilolitres Used	Charge (\$)	
o – 500 Business	3.35 / kl	
500+ Business	4.98 / kl	

## Septic Tank Charges

Following a review and public consultation process during 2010, Council adopted a revised Onsite Wastewater Strategy in November 2010. This strategy was further revised in 2013/2014. All on-site sewage management systems will be allocated a risk rating according to their type, location and proximity to waterways and property boundaries as follows. This risk rating may be altered where an inspection reveals additional risk factors:

### High Risk Systems

Septic Systems located within 100 metres of a permanent watercourse or within 12 metres of a property boundary or another residential dwelling, or within a village.

Septic Systems located on commercial properties including cabins, caravan parks, B&Bs, hotels, mines etc.

High risk systems will be given a two (2) year Approval to Operate and will be inspected every two (2) years.

### Medium Risk Systems

Septic Systems on land 5 hectares and less in size.

Medium risk systems will be given a five (5) year Approval to Operate and will be inspected every five (5) years.

### Low Risk Systems

Septic systems located on rural land greater than 5 hectares provided they are not located within 100 metres of a permanent watercourse or within 12 metres of a property boundary or another residential dwelling.

Septic Tank Charges			
Туре	Charge (\$)	Estimated Yield (\$)	
High Risk Systems	104.50	21,005	
Medium Risk Systems	70.00	55,230	
Low Risk Systems	47.00	56,964	
Total Estimated Yield		132,419	

### All Aerated Wastewater systems (AWTS)

Low risk systems will be given a ten (10) year approval to Operate and inspected every ten (10) years.

There will be no Approval to Operate charges for Aerated Wastewater Systems (AWTS).

## **Proposed Borrowings**

Proposed Loan Borrowings			
Purpose	2021/22	2022/23	2023/24
Cullen Bullen Sewer Scheme	-	2,000,000	-